

CONTRACTOR:	
PROJECT:	DATE:
PREPARED BY:	MODEL#:

### SERIES SPECIFICATIONS



# **DCLED SERIES**

The DCLED is an expertly designed indoor cylinder light fixture. Assembled with LED technology, the DCLED offers all architects and designers various options from lumen outputs, driver controls and color finishes.



UL listed to US safety standards. Suitable for damp locations.

#### **CONSTRUCTION/ CERTIFICATIONS/ WARRANTY**

Housing Material Seamless spun aluminum

**Reflector** Aluminum Alzak

Housing Thickness 0.060 ln.

Aperture Size

### **ELECTRICAL SPECIFICATIONS**

0-10v dimming
Warranty 5-year limited warranty

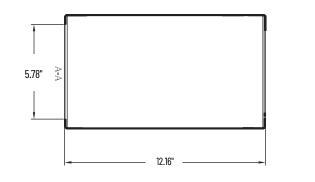
	1500 LM	3000 LM		
Input Voltage	100-277VAC ±10%	100-277VAC ±10%		
Input Current	0.2A	0.3A		
Frequency	50-60Hz	50-60Hz		
Wattage	21.2	33.6		
Ambient Temp.	-20°C ~ 50°C	$-20^{\circ}$ C ~ $50^{\circ}$ C		

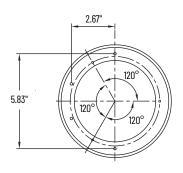
Listings

Dimmable

\*Please consult factory for list of approved dimmers

### LINE DRAWINGS







CONTRACTOR:	
PROJECT:	DATE:
PREPARED BY:	MODEL#:

# **ORDERING INFORMATION**

# Example: DCLED6-15D1-P-3-WH-WH

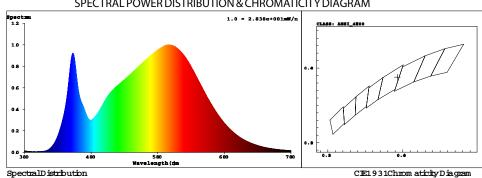
SERIES	SIZE	LUMENS	MOUNTING	COLOR TEMP	HOUSING FINISH	REFLECTOR	EMERGENCY OPTION
DCLED	[6] : 6"	[-15D1]: 1500Lm [-30D1]: 3000Lm	[-P] : Pendant* [-C] : Ceiling Mount [-S] : Suspended**	[-3] : 3000K [-4] : 4000K [-5] : 5000K	[-WH] : White [-BK] : Black	[-CL] : Clear [-WH] : White	[BLANK] : No Option [EM] : Emergency Back up

\*Downrod supplied by others.

\*\*48" cord provided.

Please note DCLED ships standard with white cord & canopy, if black is needed please order CH48"-CORD-5WIRE-DIM-BLACK separately.

### PERFORMANCE SPECIFICATIONS



#### SPECTRAL POWER DISTRIBUTION & CHROMATICITY DIAGRAM