

MODEL:		TYPE
PROJECT:		
PREPARED BY :	DATE:	

SERIES SPECIFICATIONS

The RFJ654 is a recessed LED down light made for retrofitting electrical junction boxes. It is also compatible with most 4", 5" and 6" recessed housings. Ideal for both remodel and new construction applications.





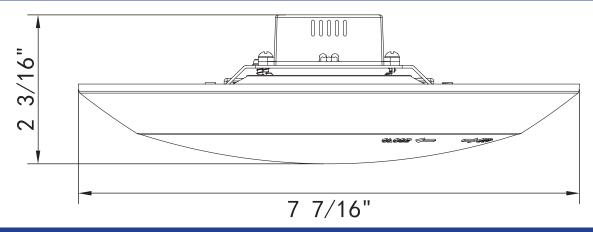








LINE DRAWING



CONSTRUCTION

Housing

Stamped aluminum white painted body

Mounting Style

Supplied with screw kit to assemble into junction boxes (4", 5" and 6" housing bracket kits sold separately)

Retrofit Connector

LED IDEAL Quick Connector (E26 socket kit sold separately)

Thermal Management

Heat sink integrated with fixture

Accomodates

Most Electrical Junction Boxes as well as 6", 5" and 4" recessed housings.

LED Driver

Built-in

PHYSICAL SPECIFICATIONS

Lens Type Frosted Lens Material Polycarbonate Lens





MODEL:		TYPE
PROJECT:		
PREPARED BY:	DATE :	

ELECTRICAL SPECIFICATIONS

Input Voltage Efficacy Color Temp 120 VAC 79+ LM/W 5000K

Frequency CRI LED Lifespan 60Hz > 93 > 36,000 HRS

Input Current Drive Current Color Angular Uniformity 0.15A 140mA 0.0040 (0-6000 Hrs.)

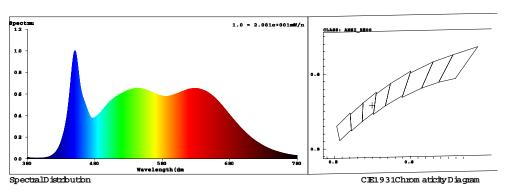
Input Wattage Dimmable Lumens

16W 20-100%* 1200+ LUMENS

Power Factor ≥ 0.90

PERFORMANCE SPECIFICATIONS

SPECTRAL POWER DISTRIBUTION & CHROMATICITY DIAGRAM



ZONAL LUMEN SUMMARY

ZONE	LUMEN	LUMINAIRE %
0-30	355.99	28.60
0-40	574.51	46.20
0-60	974.50	78.30
60-80	212.94	17.10
0-80	1187.44	95.40
90-120	17.48	1.40
0-90	1225.85	98.50
90-180	18.79	1.50
0-180	1244.63	100.00

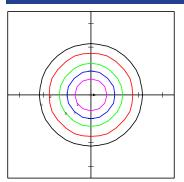


^{*}Please consult factory for list of approved dimmers

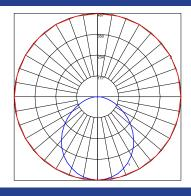


MODEL:		TYPE
PROJECT:		
PREPARED BY:	DATE:	

PHOTOMETRIC ISOLINES



TAMLITE LIGHTING DELUCE RFJ654-5 Horizontal Footcandles Scale: 1 Hash = 10 Ft. Light Loss Factor = 1.00 Lumens Per Lamp = 1244.63 Total Lamp Lumens = 1244.63 Mounting Height = 10.00 Ft Arrangement: Single



Polar Graph
Maximum Candela = 467.162
Located at Horizontal Angle = 0
Vertical Angle = 0
Vertical Plane Through Horizontal
Angles
(0-180)
Horizontal Cone Through Vertical
Angle
(0)

CERTIFICATIONS/WARRANTY

Listing ETL Listed Location Rating: Suitable for Wet locations

Warranty

Guaranteed for three years from the purchase date of the product, against mechanical defects in manufacturing.

ORDERING INFORMATION

Sample Part Number: RFJ654-5

Carton Dimensions: 19x19x8CM Case Dimensions: 58

7.5x7.5x3.15IN

Case Dimensions: 58.5x39x17.5CM

22.83x15.35x6.89IN

Case Quantity: 12 PCS

RFJ	654	-5
SERIES	SIZE	COLOR TEMP
RFJ	[654]: 6", 5", 4" Compatibility	[-5]: 5000K

NOTES

This unit can only be considered IC rated if used in approved IC rated housing.

